



Composite doors and glass designs

The composite door is the new alternative to PVC-u and timber doors. It's a traditional design with an authentic appearance and comes in an array of colours to compliment any home.












JOOK

The composite doors within this brochure are engineered using modern materials that offer many practical benefits, ensuring an entrance of the highest quality that will last for years.

Each door is low maintenance and does not require labour intensive painting or varnishing. A simple wipe with a damp cloth will restore each door to its original splendour.

Available in a choice of colours, the range also offers benefits in terms of security, weathering and energy saving.



Hardware



















We offer a wide range of door furniture to compliment your new door. Please ask for information on our complete range.

Composite Door Colours

















Red Rosewood

- High impact resistant GRP (Glass Reinforced) Polyester) pre pigmented skin giving a high definition door leaf which is virtually indistinguishable from timber.
- Door furniture available in Chrome, White, Black, Gold, Satin Bronze, Satin Chrome and **Bright Bronze**
- Stunning glass designs to match any property
- Fitted with high security lock, 2 hooks, 2 chisel bolts, latch and deadbolt
- PVC-u threshold or DDA compliant aluminum low threshold
- Door leaf carries a 25 year manufacturer's structural warranty
- Outer skin colour guaranteed for 10 years
- Fully integrated with Royale Encore and Royale Classic door and window suites
- 'Anti bump' and 'anti snap' cylinder is available as an optional extra

Please note: All lead designs are only available with minster backing glass. All resin bevel designs are available only with backing glass as shown. Not all glass designs are applicable when choosing doors from the Sandringham styles. Outer frames as standard are white in either 'Encore' or 'Classic' suites. Also available on request technical information sheet, with minimum and maximum sizes.

Blue

Green

Light Oak



Door Styles



Sandringham Two Apex







*BOW01



*BOW02



*BOW03




*BOW04



*BOW05





BOW06



BOW07



BOW08



*BOW09



BOW10



Blenheim









*BLE02A (SET)





*BLE03A (SET)





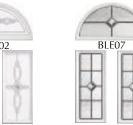
*BLE04A (SET)



*BLE05A (SET)



BLE06A (SET)



BLE07A (SET)



BLE08A (SET)



BLE09A (SET)





BLE10A (SET)

^{*}Resin Bevels













WIL06A (SET)

*WIL01A (SET)













*WIL02A (SET)













WIL08

WIL03A (SET)



WIL04





WIL09

WIL08A (SET)

*WIL04A (SET) WIL09A (SET)











WIL10A (SET)

WIL10

WIL05A (SET) *Resin Bevels

Additional Door Styles



These additional doors are only available with Diamond and Square Lead, Georgian Bar and Obscure Glass. Limited colours available.

DOOR COLOURS: Due to limitations of the print process colour shades may vary from those shown and are for guidance purposes only.

We reserve the right to alter specifications without prior notice.

